

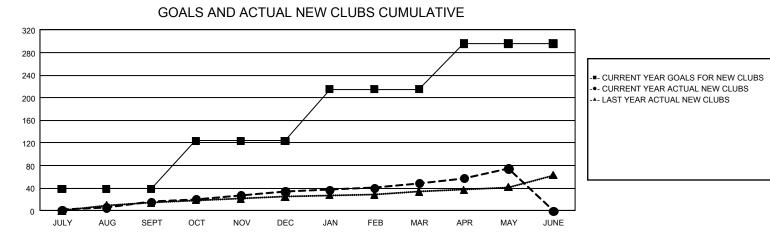
GMT MONTHLY MEMBERSHIP PROGRESS REPORT

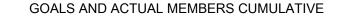
GAT Constitutional Area 1

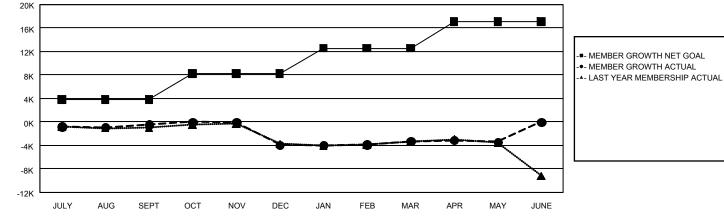
Results as of: 5/31/2024

REPORT DOES NOT INCLUDE CLUBS IN UNDISTRICTED AREAS.

Clubs				Members				
RESULTS FOR 2023-2024				RESULTS FOR 2023-2024				
QUARTER	NEW CLUB GOAL	NEW CLUBS	DROPPED CLUBS	QUARTER	MEMBER GROWTH NET GOAL	MEMBER GROWTH ACTUAL	DROPPED MEMBERS ACTUAL (including transfers)	
JULY/AUG/SEPT	39	16	62	JULY/AUG/SEPT	3,838	8,134	7,639	
OCT/NOV/DEC	85	18	128	OCT/NOV/DEC	4,390	6,976	9,688	
JAN/FEB/MAR	91	15	33	JAN/FEB/MAR	4,337	7,825	6,388	
APR/MAY/JUNE	81	26	14	APR/MAY/JUNE	4,578	4,864	4,540	







DROPPED CLUBS: 236		6,031 CLUBS OF 10,157 ADDED 1 OR MORE NEW MEMBERS	GENDER DISTRIBUTION		
			MALE	167,157 (63.17%)	
DROPPED MEMBERS			FEMALE	97,317 (36.78%)	
DECEASED	3,835	CLICK HERE FOR CUMULATIVE	TOTAL FAMILY UNIT MEMBERS 51,676		
CLUB CANCELLED OTHER	1,498 22,866	MEMBERSHIP DATA	FAMILY MEMBERS PAYING HALF		26,641
TOTAL	28,199		DUES		

© Copyright 2024, Lions Clubs International, All Rights Reserved.